

Super King Size

TOULON SLEIGH BED DOUBLE, KING & SUPER KING SIZE

PLEASE READ this sheet prior to assembly to familiarise yourself with the various stages of construction.

Carefully open the pack supplied and check the contents against the parts and fittings check list. Do not destroy any of the packaging until you are certain that you have all the necessary parts for the assembly

Please ensure that the packaging is disposed of in a safe and environmentally friendly way.

CAUTION: There are small components used in the construction of this unit. These loose items should be kept away from young children during assembly, to avoid the danger of choking.

IMPORTANT: BEFORE STARTING TO ASSEMBLE THE BED - PLEASE READ THESE INSTRUCTIONS CAREFULLY.

۱.	DIHE	SE INSTRUCTIONS CAREFU	JLLY.	· —						
	Parts Checklist									
	Ref.	Description Q	ty	Вох						
	1	Headboard	1	1						
	2	Headboard Leg - LH	1	2						
	3	Headboard Leg - RH	1	2						
	4	Headboard Feet	2	3						
	5	Footboard	1	1						
	6	Footboard Leg - LH	1	2						
	7	Footboard Leg - RH	1	2						
	8	Footboard Foot - LH	1	3						
	9	Footboard Foot - RH	1	3						
	10	Side Rail - LH	1	3						
	11	Side Rail - RH	1	3						
	12	Slat Support Rail	2	3						
	13	Centre Rail Double & King/	1/2	3						
	14	Centre Rail Super King Support Legs	3/6	3						
	15	Bentwood Slats Double/King/Super King 24/2	6/39	3						
	16	Single Plastic Caps Double/King & Super King 2	4/26	3						
	17	Double Plastic Caps Double/King/Super King 12/13	3/26	3						

Care & Maintenance

In the unlikely event of missing or damaged parts, please contact your retailer. Please have this guide at hand quoting the part code reference numbers shown when requesting spare or replacement parts.

General Hints & Tips



Pleaseretain yourassembly instruction and tools provided for future use.

Periodically check that all bolts are still tight.

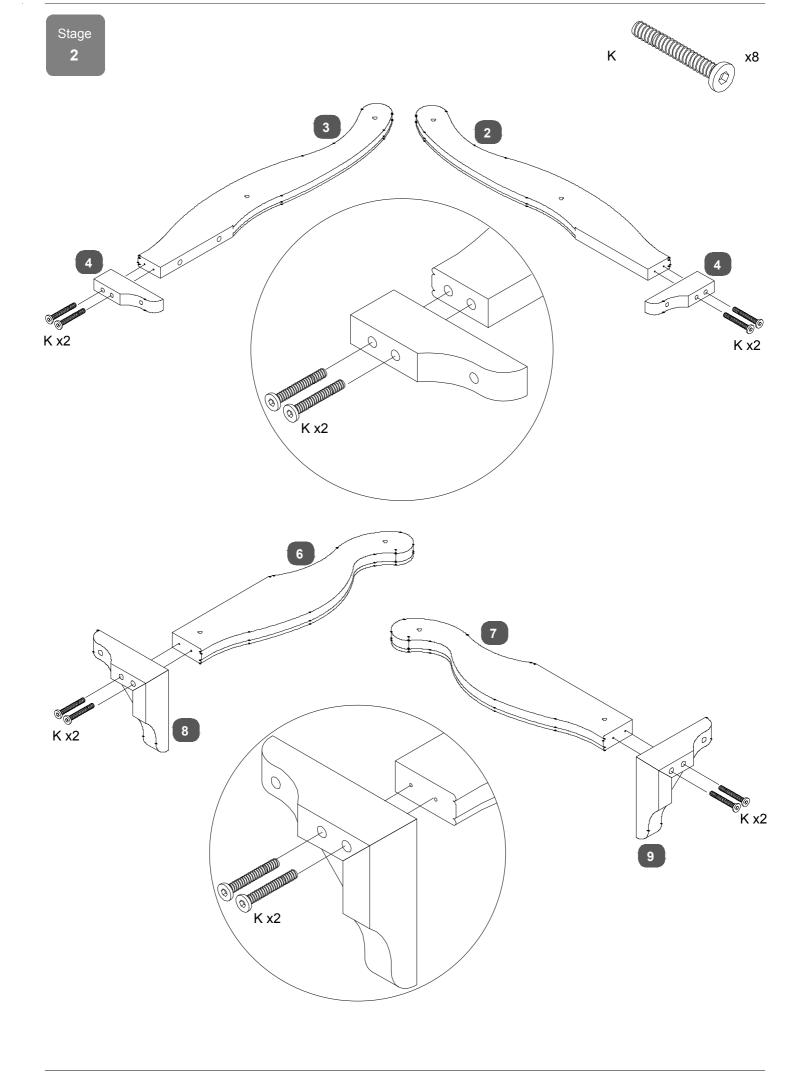


Approximate time to assemble this product

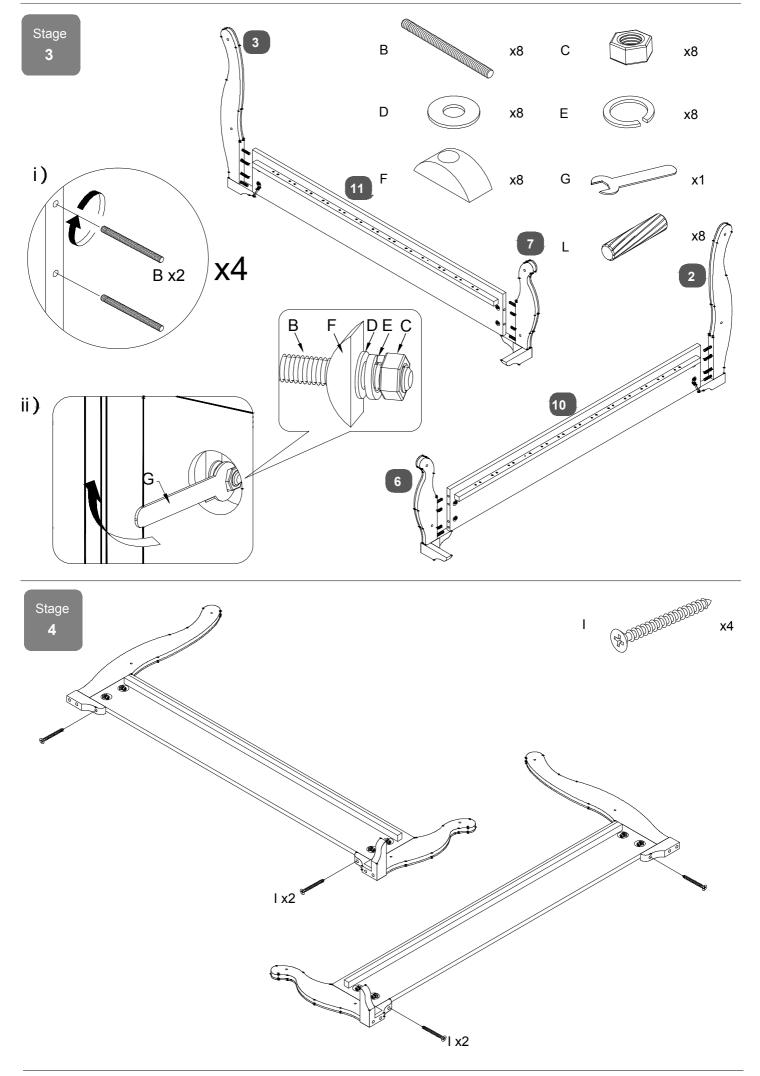
Fittings Checklist

HARDWARE NEEDED FOR BED ASSEMBLY

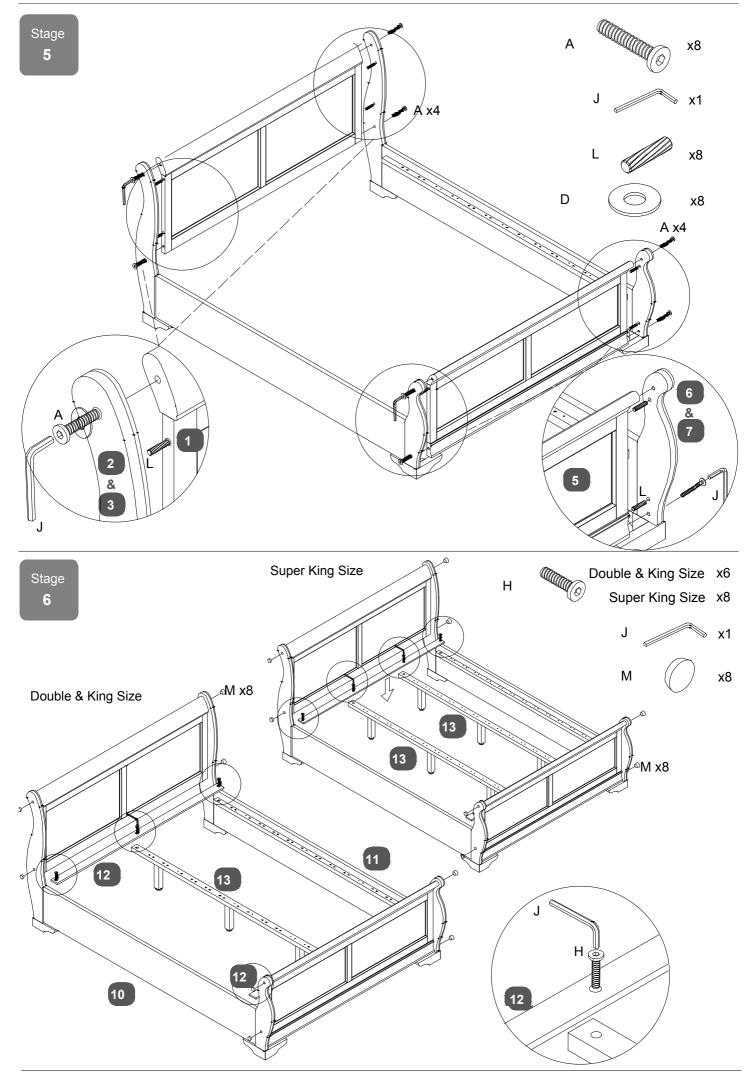
Code	Description		Qty	Box	Code	Description	Qty	Вох
	Bolts (M8x40mm) for fitting legs (2&3) to headboard (1)	Double & King Size	x11		G	Spanner for M8 bolts	> x1	3
A	fitting legs (6&7) to footboard (2) fitting centre rail support legs (14 to centre rail (13)	Super King Size	x14	3	Н	Bolts (M8x20mm) for fitting slat support bar (12) to side rails (10&11)	Size x6	3
В	Bolts (M8x80mm) for fitting side rails (3&4) to headboard (1) and footboard (2)		x8	3	I	Super King Screw (Ø4x45mm)	Size x8	3
С	Nuts for M8 bolts		x8	3	J	Allen Key for M8 bolt	> x1	3
D	Flat washers for M8 bolts		x19	3	К	Bolts (M8x65mm) for fitting feet (4&9) to side legs (2,3,6 & 7)	x8	3
E	Spring washers for M8 bolts		x8	3	L	Dowel (Ø10x40mm)	x1	6 3
F	Bracket		x8	3	M	Wooden cover (Ø19.5x5mm)	x8	3
Sta	Bed Assembly	A			Dou	ble & King Size x3 Super King Size x6		x 1
1						D		x 3
	Double & King			14		13 (9)		
	_							
	Super King	oize XZ				14		



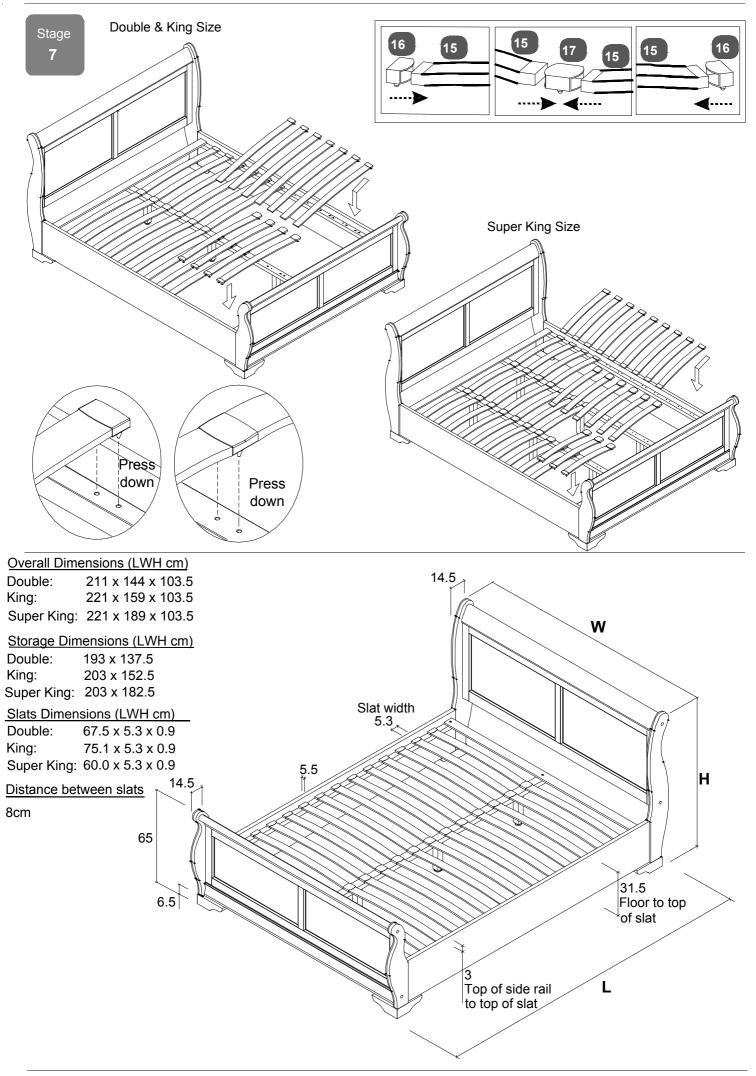
Page 3 of 6



Page 4 of 6



Page 5 of 6



Page 6 of 6